












Comfort for all environments

Always comfortable, above all on holiday

Relax **BEDROOM AREA**



Resting on large, comfy beds, with width up to 160 cm



Lstening to my favourite music through the sound system




Reading or watching TV in comfort, thanks to the reclining headboards (T-Loft 531/Magnum 531)



Charging my devices at any time thanks to the USB port



Privacy BATHROOM AREA



A large, comfortable shower with size up to 70×70 cm



An environment that adapts to my needs, thanks to ergonomic systems




A bathroom tailored to me, thanks to the new system of modular doors



A bathroom with lots of light without giving up my privacy thanks to the blind system built into the window



Practicality LIVING AREA



More space to put things thanks to the extra retractable shelf



Optimisation of interior space thanks to the shelf



Removable rack with two shelves under the Kitchen



Storage of bulky objects in the floor hatch in front of the kitchen





CHOOSE YOUR HEATING

Winter travel doesn't bother me





Air heating Baron/T-Loft / Magnum

Truma Combi is Europe's most compact heating, fuelled by gas (Baron) or diesel (T-Loft/Magnum) with the option of additional electric heating (OPT.) FrostControl comes as standard, the current-free drain/safety valve for frost control.





Water heating

T-Loft 531 / Magnum 531

The Alde central heating system works on the same principle as a modern home. Quality heating. Convectors and radiators along the outer walls, and pipes in floor, heat up the air, which in turn heats up the furniture and surfaces. The rising, warm air forms abarrier in front of the windows,

Winter solutions

Floor heating





DASHBOARD PROTECTION Greater protection against cold draughts inside the passenger compartment. (Optional)



WINDSHIELD EXTERNAL BLIND Greater windshield protection against cold/ heat (Optional)



HEATED WINDSHILD
Windshield with double function: defroster in winter season and solar heat protection during the summer. (Optional Magnum)



ISOLATED WASTE WATER tank and exhaust valve with anti-freezing resistor (Optional)



INSULATED STEP Greater floor insulation, more efficient protection against the cold (Optional) $\,$





BODY PROTECTION SYSTEM

The best in all conditions

Total absence of wood

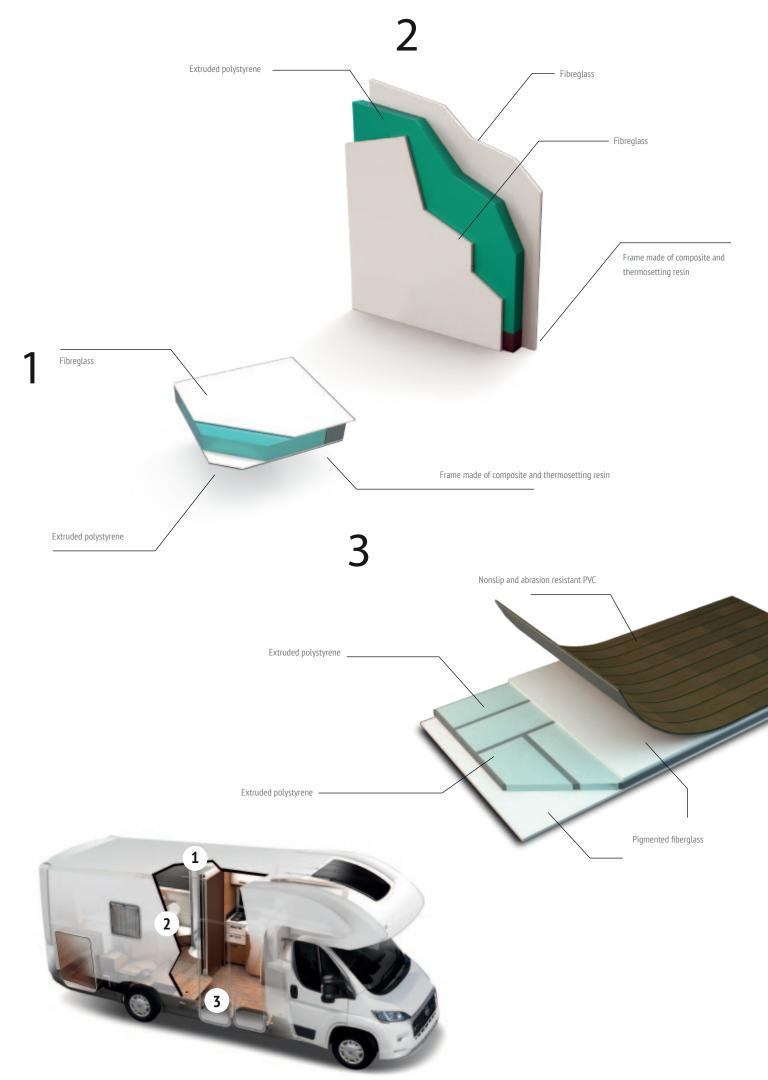


Lighter and more resistant structure thanks to the use of bi-composite thermosetting resins

Highest torsion resistance and



Higher wear resistance and easy maintenance

















Cabover Models

















BARON 22

BARON 26G

BARON 53G

BARON 54

BARON 73G

BARON 581







Low Profiles

A-Class

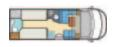












T-LOFT 450

T-LOFT 530

T-LOFT 531

MAGNUM 450

MAGNUM 530

MAGNUM 531



T-LOFT 581



MAGNUM 581



Garage weight capacity up to 300kg

The load for the rear stowage has a maximum limit of 300 kg, uniformly distributed, in respect of the distribution of the maximum permissible loads on the front / rear axles.





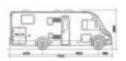






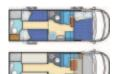














MAGNUM 450

MAGNUM 530

MAGNUM 531

MAGNUM 581

	Magum 450	Magnum 530	Magnum 531	Magnum 581
Length	6990 mm	7410 mm	7410 mm	7410 mm
Height	2950 mm	2950 mm	2950 mm	2950 mm
Maximum permissible mass kg	3500 kg	3500 kg	3500 kg	3500 kg
Total mass in running order kg	3077 kg	3072 kg	3072 kg	3072 kg
Number of beds	5	5	5	5
Approved seats (3500 kg)	4	4	4	4
Chassis	Fiat 2.3 - 130 CV			
Heating system	Combi 4D	Combi 4D	Combi 4D	Combi 4D
Three-way fridge	142 L	150 L	150 L	150 L











WAVE - GRAY

WAVE - BEIGE















USB input



Living/sleeping area speakers



Extractor hood



5th homologated seat in running order



Collapsible top



Garage doors panels and garage coating in fibreglass



Pleated sliding mosquito net on entrance door



Functional storage compartment





Integrated lighting with LED daylight in pure automotive-style.



Manual cab air conditining



Satin steel kitchen sink . Transparent rooflight (40x40 cm)



Removable rack with two shelves under the Kitchen



SLIM Refrigerator 140 Lt. with separate freezer Removable rack


(Magnum 450)



Transparent rooflight (40x40 cm) Headboards with upholstery and spot lights XXL bed 160 cm



Beds with reclining back (Magnum 531)



Wooden steps for access to the bed Step storage areas (Magnum 450)



Large window to provide a well-lit toilette room.



Large storage compartments in the toilette



Elegant and functional shower box. Easy access to the
























































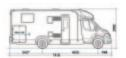










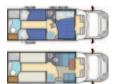


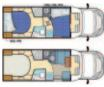












T-LOFT 450

T-LOFT 530

T-LOFT 531

T-LOFT 581

	T-Loft 450	T-Loft 530	T-Loft 531	T-Loft 581
Length	6990 mm	7410 mm	7410 mm	7410 mm
Height	2950 mm	2950 mm	2950 mm	2950 mm
Maximum permissible mass kg	3500 kg	3500 kg	3500 kg	3500 kg
Total mass in running order kg	3057 kg	3072 kg	3072 kg	3072 kg
Number of beds	5	5	5	5
Approved seats (3500 kg)	4	4	4	4
Chassis	Fiat 2.3 - 130 CV			
Heating system	Combi 4D	Combi 4D	Combi 4D	Combi 4D
Three-way fridge	142 L	150 L	150 L	150 L











WAVE - GRAY

WAVE - BEIGE















USB input



Living/sleeping area speakers



Extractor hood



5th homologated seat in running order



Collapsible top



Pleated sliding mosquito net on entrance door



Functional storage compartment



Opening skydome with blinder and flyscreen





Manual cab air conditining



Garage doors panels and garage coating in fibreglass



Satin steel kitchen sink

Transparent rooflight (40x40 cm)

Extra retractable shelf




Removable rack with two shelves under the Kitchen



SLIM Refrigerator 140 Lt. with separate freezer

Removable rack

(T-Loft 450)



Transparent rooflight (40x40 cm) Headboards with upholstery and spot lights XXL bed 160 cm



Beds with reclining back

(T-Loft 531)



Wooden steps for access to the bed Step storage areas

(T-Loft 450)



Large window to provide a well-lit toilette room.



Large storage compartments in the toilette



Elegant and functional shower box. Easy access to the shower.
















































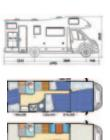






















BARON 53G













BARON 54

BARON 73G

BARON 581

	BARON 22	BARON 26	BARON 53G	BARON 54	BARON 73	BARON 581
Length	6990 mm	6990 mm	6990 mm	6470 mm	7380 mm	7333 mm
Height	3050 mm	3050 mm	3050 mm	2870 mm	2870 mm	2870 mm
Maximum permissible mass kg	3500 kg	3500 kg	3500 kg	3500 kg	3500 kg	3500 kg
Total mass in running order kg	2907 kg	2992 kg	3077 kg	2907 kg	3077 kg	3077 kg
Number of beds	7	6	5	4	4	4
Approved seats (3500 kg)	7	6	5	4	4	4
Chassis	Fiat 2.3 - 130 CV					
Heating system	Combi 4					
Three-way fridge	150 L	150 L	150 L	100 L	150 L	150 L
















Cabover openable window



Rear bed manually adjustable (Garage models)



Opening skydome with blinder and flyscreen



L-kitchen with LED lighting under the kitchen top frame



Rotating TV holder



Pleated sliding mosquito net on entrance door



Inside entrance door with incorporated dustbin



Manual cab air conditining






Furniture doors with gas pistons locking system



Refrigerator 150 Lt. with separate freezer



Cabover beds with wide size Compartments in the cabover and in other sleeping areas



Wide drop-down bed electrically adjustable



Additional lights on the ceiling to create a pleasant environment.



Manual sliding sink in ABS material



Compartments in coloured ABS inside the shower box










































The masses indicated in this catalogue refer to the provisions of European Directive 2007/46/EC.

MASS IN RUNNING ORDER

It includes the weight of the empty BASE vehicle, of the driver (75 kg), 100% of the fuel (60-l tank), fresh water (tank filled with 20 l while travelling), and a gas tank for living purposes (20 kg).

The mass in running order, and consequently the payload and/or certified seats may vary depending on the accessories installed.

PAYLOAD

This consists of the difference between the maximum technically permissible laden mass and the mass in running order. It includes elements for living purposes, the transported passengers defined by the manufacturer (driver excluded), and the personal effects.

The payload calculation is based on the following parameters: 75 kg for each passenger (driver excluded), 10 kg of baggage for each passenger and for the driver, 10 kg for each metre of length of the vehicle, plus the remaining payload, which can be used for the installation of accessories or for additional baggage.

All masses and loads of the empty vehicle have a tolerance of +/- 5%, in compliance with Directive 2007/46/EC.

Any optional equipment increases the mass in running order and decreases the payload.

The weight of non-standard accessories is not included in the mass in running order indicated in this catalogue.

Additional accessories and devices reduce the payload by a quantity equal to their weight; the incidence of the weight of the individual accessories is shown in the special column in the technical data sheets or can be requested at our dealers.

In case certain accessories are installed (for example, additional elements such as coupling device or motorbike rack), the mass of these accessories will affect the payload, possibly reducing it along with the number of certified seats.

Please make sure that the maximum loads on the axles and the maximum technically permissible load mass are not exceeded during the complete loading phase of the vehicle.

The regulations and requirements of each country may entail changes in the characteristics of this table.

The number of certified seats may vary depending on the traffic regulations in force in each country.

NOTES

SEA S.P.A. – **ELNAGH** reserves itself the right to change the characteristics and the furnishings of all its models with no advance notice required; all data contained in this leaflet must therefore be considered approximate and non-binding.

Despite thorough checks of the contents, we cannot exclude possible printing and/or translating errors.

This catalogue does not constitute contractual documentation. Any reproduction, including in part, of the test or of the content of this document is prohibited.

The indicated weights are exclusively approximated Tolerances of +/-5 % are allowed.

Generally speaking, special equipment and options increase the no-load weight and entail a reduction in the payload.

We hereby decline any and all responsibility in case structural changes are made to the vehicle; any assembly, disassembly or changes carried out by unauthorised workshops may jeopardise your safety and cause the warranty clauses to be forfeited.

For additional information on installation and technical details, please contact one of our dealers.

LENE BJERRE - www.lenebjerre.com BORGO DE MEDICI - www.borgodemedici.it WALLY - www.wallycosmetici.com



SEA S.p.A. - ELNAGH

Via Val d' Aosta, 4 - I - 53036 Poggibonsi (SI) Tel : +39 057799511 · Fax . +39 0577 995219 www.elnagh.com